



# Droplet Chip Digital PCR Analysis System

# **DcentriGene 160**



#### **Safe and Simple**

Fully enclosed chip design to avoid cross contamination. One step sample loading without additional operations.

#### **Ultrasensitive**

Without standarding curve, single copy detection can be achieved.

#### **Optimized Algorithm**

Unique patented imaging technology and image analysis to improve the accuracy of data analysis.

### **Unique Droplet Preparation**

Centrifuge droplet generation technology, no bubble interference, no dead volume.

## Introduction %

Droplet Chip Digital PCR Analysis System is a six-multiplex digital PCR platform used for the precise and ultrasensitive quantification of nucleic acids without standarding curve. The system contains droplet generator, PCR system and microchip reader, the generator partitions samples into 25000-32000 droplets, after PCR, the readers detect different fluorescence signal of each droplet, According to specialized software and algorithms, the template quantity can be calculated.

## Application Fields 😪



Liquid Biopsy Of Tumor Markers

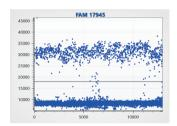


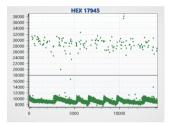
Noninvasive Prenatal Diagnosis

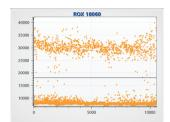


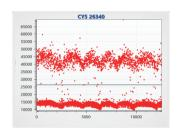












## Product specifications 😪

Product name	Droplet Chip Digital PCR Analysis System
Product Model	DcentriGene 160
Droplet Count	~25000-32000
Sample Volume	16 μL
<b>Droplet Generation Rate</b>	2-3 min/16 samples
Reader Scan Speed	25min/16 samples/6 channels
Throughtput	1-16
Detection Channel	2(FAM/HEX) 4 (FAM/HEX/ROX/CY5) 6(FAM/HEX/ROX/CY5/CY5.5/CY3)
Droplet Volume	~0.45nL
Dynamic Range	5log
Sensitivity	1-100,000 copies
Dimension	Droplet generator:380×240×170mm  PCR:560×380×320mm  Microchip Reader:565×413×265mm
Power	Droplet generator:100W PCR:1200W Microchip Reader:200W

<sup>\*</sup>Data tested at standard laboratories.

